

Plate 13. Spring point at south end of arch, Room 1, looking south-east. Scale 0.5m.



Plate 14. Wedge shaped stone noted during clearing of Room 1.



Plate 15. Looking down into Room 2 before works, scale 1m.



Plate 16. West side of north end of Room 2 showing 'step', after works. Scale 0.3m.



Plate 17. Room 3 with stone tumble fill before works, looking north-east, scales 1m.



Plate 18. Top of arch showing during clearance in Room 3, looking north.




Plate 19. Blocked arch in east wall Room 3, after works, looking east. Scales 1&2m.



Plate 20. Detail of spring point at the eastern end of arch between Rooms 2&3.




Plate 21. Detail of spring point at the western end of arch between Rooms 2&3.



Plate 22. Detail of spring point at the southern end of arch between Rooms 1&2.




Plate 23. Room 4 prior to works, looking north. Scale 2m.



Plate 24. Room 4 after works, looking south-east.