Photographs - Mezzanine

i1_001_22.12.15



i1_002_22.12.15 underside of lintel - steel joists & gypsum plaster repair - C20



i2_001_22.04.20 linen cupboard to left IS



i2_002_14.06.21 linen cupboard removed - new partition





i4_002_22.12.15



Ashcombe Park - Historic Building Record



i4_003_22.12.15



i4_004_05.10.15



i4_005_22.12.15



i4_006_14.06.21



i4_007_14.06.21



i5_001_14.05.20



i6_001_22.12.15



i6_002_14.05.20



i6_003_14.06.21 - note straight joint, brick repair and lathe-and-plaster ceiling, with part gypsum skim.



i6_004_14.06.21 - note studwork for former cupboard or blocked door to outer edge of floor plan



i7_002_22.12.15





i8_002_14.05.20

Ashcombe Park - Historic Building Record



i8_004_14.06.21 new partition to replace linen cupboard to left. Outer wall lined with studwork and lathe-and-plaster.





i8_005_14.06.21



i8_006_14.06.21



i8_007_14.06.21



i9_001_05.10.15 - underside of 1851 or C20 staircase



i10_001_22.12.15 - cupboard with rails, hooks and former brick arch - location of former staircase



ill_00l_22.12.15 - linen cupboard interior

Photographs - First Floor



f5_001_14.06.21



f5_002_14.05.20



f5_003_05.10.15



f5_004_14.06.21





f7_002_05.10.15



f7_003_14.06.21 Note arch to niche to right of current doorway, indicates previous 1806 doorway position. Inserted ceiling removed and raised to original height.



f7_004_22.12.15 Bulkhead to former inserted ceiling.





f8_002_05.10.15



f8_003_14.06.21



f8_004_14.06.21 - note bricked-up corner flue to this space.



f8_005_14.06.21



f8_006_14.06.21 - former location of hearth visible in floor by made-up boards replacing stone hearth

f9_001_05.10.15





f9_002_05.10.15



 $f9_003_14.06.21$ - partition with fanlight re-located



fl0_001_15.10.15 - access from first floor to mezzanine



fI0_002_14.05.20 first floor service stairs of 1851



fI0_003_I4.05.20




fl l_002_14.05.20





fl1_004_05.10.15





f12_002_14.05.20 Bedroom with small internal window and new partition, probably added in 1851 to light the corridor











fl2_005_05.10.15



fl3_001_14.05.20



fl3_002_05.10.15



fl3_003_14.05.20 Ashcombe Park - Historic Building Record



fl3_004_05.10.15



fl4_001_14.05.20



f14_003_14.05.20 Ashcombe Park - Historic Building Record



f14_002_14.06.21 - after removal of angled wall



fl4_006_l4.04.20



fl4_004_l4.06.2l



fl4_005_l4.06.2l



fl4_007_l4.06.2l



f15_001_14.05.20
Ashcombe Park - Historic Building Record



fl5_002_05.10.15

fl5_003_14.05.20





fl5_004_14.06.21



fl7_001_14.06.21 - relocated door to right



f17_002_14.05.20 f17_003_14.05.20



fl9_001_05.10.15



f19_002_05.10.15



f20_002_05.10.15







f23_001_14.05.20 - inserted C20 door Ashcombe Park - Historic Building Record



f23_002_22.12.15 - attic access

Photographs - Butler's Wing

f24_001_14.05.20



f24_002_14.05.20








f25_001_14.05.20 f25_002_14.05.20

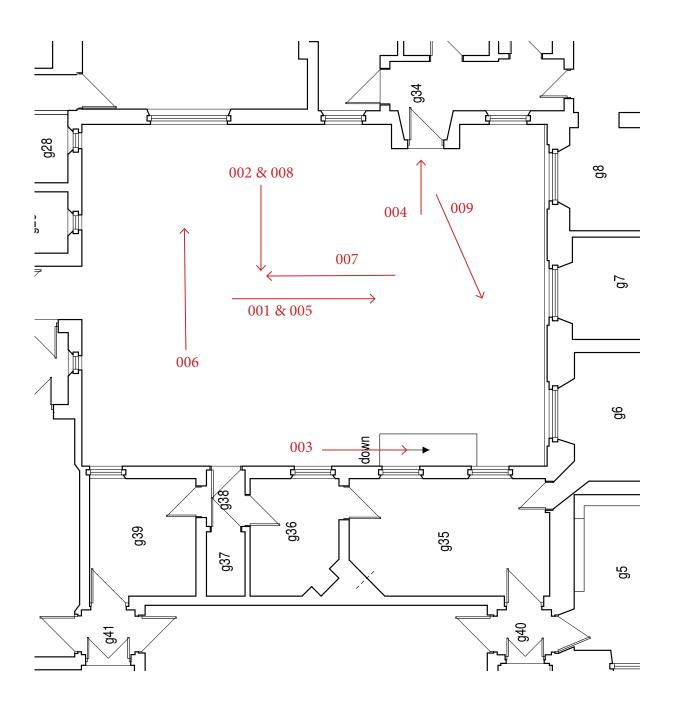






f26_002_14.05.20

Photographs - Courtyard





C001_17.09.15



C005_14.06.21



C002_17.09.15



C008_14.06.21





C004_17.09.15 C003_14.02.21



C009_14.06.21



C006_14.06.21



C007_14.06.21


Photographs - Terrace



T001_14.06.21



T002_14.06.21



T004_14.06.21



T003_14.06.21



T005_14.06.21



T009_14.06.21



T006_14.06.21



T008_14.06.21



T007_22.04.20



PC001_14.06.21
Ashcombe Park - Historic Building Record



PC002_14.06.21



PC003__14.06.21

END