

Brora Old Distillery, Clynelish, Brora, Sutherland



Level 1 Photographic Survey DSR Report

2 Ross Lane, Tain, IV19 1GA

Tel: 01862 892731 Mobile: 077158 17552 Email: info@hi-arch.co.uk Web: www.hi-arch.co.uk Registered in Scotland no. 262144 Registered Office: 10 Knockbreck Street, Tain, Ross-shire IV19 1BJ VAT No. GB 838 7358 80













Brora Old Distillery, Clynelish, Brora, Sutherland

Level 1 Photographic Survey

HAS Report No.	BRD18-02
Site Code	BRD18
Client	Diageo Scotland
Planning Reference	-
OS Grid Reference	NC89717 05488
Date	20 July 2018
Author(s)	Andrew Young MCIfA

Summary

A Level 1 photographic survey has been completed of the Cynelish Old Distillery works at Brora, in advance of renovation and upgrading work by owners Diageo.

Contents

Summary	2
Contents	
Illustrations	
Legislation and Policy	
Acknowledgements	
Location	
Introduction	
Archaeological & Historical Background	
Historic Environment Record	
Historic Maps	
Statistical Accounts	9
Photographic Recording	
Aims and Objectives	
Methodology	
Buildings, Rooms and Structures	
The Cooperage Building (Figure 4)	
The Stable Block (Figure 4)	
The Kiln, Wash, Grist, Boiler, Milling & Stills Building (Figure 4)	17
The Kiln and Milling Building (Figure 4)	
Brora Filling Room (Figure 4)	
The Worm Tubs and Chimney (Figure 4)	
Oil Bund (Figure 4)	
Buildings ANC1, ANC2 and ANC3 (Figure 4)	26
The Clynelish Filling Store (Figure 4)	28
Discussion & Conclusions	28
Bibliography and References	28
Appendices	29
Illustrations	
Figure 1 - General Site Location. Not to scale	5
Figure 2 – Site Location. Grid scale in km	
Figure 3 – Site location showing boundary of the study area. Grid scale in km	
Figure 4 – The Clynelish Old Distillery buildings, structures and rooms. Scale shown	
Figure 5 - Extract from the 1st Edition OS 6" map of 1879. Sutherland XCVIII. Not to scale	
Figure 6 - Extract from the 2nd Edition OS 6" map of 1909. Sutherland XCVIII. Not to scale	
Figure 7 – The east facing elevation of the Cooperage building . Facing SW (top) and N. Scale	
Figure 8 – The south gable end and W facing elevation of the Cooperage building. Facing N at	
NE	
Figure 9 – The Cooperage ground floor, Room C. Facing N. Scale 2m	
Figure 10- The Cooperage main ground floor. Facing N. Scale 2m	
Figure 11 – The interior first floor of the Cooperage building facing NE. Scale 2m	
Figure 12 – Steps up to the 2 nd floor turret (not accessible) of the Cooperage building. Facing V	
Scale 2m	
Figure 13 – The south and east facing elevations of the Stable Block. Scale 2m	
Figure 14 – The west elevation and north facing gable wall of the Stable Block. Facing SE. Sc.	
2m	
Figures 15 a and b – Horse stalls and sett floors in the Stable Block. Scales 2m	15
Figure 16 – Detail of stencilled wall decoration inside the horse-bay room. Scale 500mm	4 -
graduations	
Figure 17 – Detail of homemade wooden loft ladder in Stable Block and Tack Room. Scales 2:	m. 16

Figure 18 – The East facing elevation of the Milling Room and Room W with the Kiln cupola	
behind	17
Figure 19 – The south facing elevation of the Stills Room. Scale 2m	17
Figure 20 – (from top) The rear of the Stills, Wash, Grist and Boiler Building. Facing S and SE.	
Scales 2m	18
Figure 21 –Interior hoppers and roof structure of the Grist Room. Scales 2m	19
Figure 22 – Interior of the Wash Room. Facing W. Scale 2m	19
Figure 23 – The ground floor of the Stills Room. Scale 2m with 500mm graduations	20
Figure 24 – The mezzanine floor and roof structure of the Stills Room. Scale 2m	20
Figure 25 – The Boiler and Switch Rooms. Scale 2m	21
Figure 26 – The Kiln Room including view of brick kiln-chamber. Scales 2m	22
Figure 27 – (from left) The interior of Rooms V and W. Scales 2m	22
Figure 28 – (from bottom) The ground, first and second floors of the Milling Building. Scale 2m.	23
Figure 29 – The E facing elevation and interior of the Brora Filling Building. Scales 2m	24
Figure 30 – The Worm Tub foundations and Chimney (recently repaired). Scales 2m	25
Figure 31 – The foundations of the Oil Bund (recently removed). Facing SE. Scales 2m	25
Figure 32 – (from top) SW facing elevation of ANC1, the interior of ANC2 and the west facing	
frontage of ANC2 and ANC3. Scales 2m	26
Figure 33 – The E facing frontage and interior of the Stores Building. Scales 2m	27
Figure 34 – W facing frontage of the Warehouses (interiors not recorded). Facing S. Scale 2m	27
Figure 35 – The interior and E facing elevation of the Clynelish Filling Store. Scales 2m	28

Legislation and Policy

The common principles underlying international conventions, national legislation and local authority planning policies are that cultural heritage assets should be identified in advance of development and safeguarded where practicable; if disturbance is unavoidable appropriate recording of features and recovery of portable artefacts should take place. These have been set out in international and European Union agreements, and UK and Scottish legislation, as well as national and local planning policies¹.

Professional standards maintained throughout the present project adhered to the Codes of Conduct and Approved Practice and Standards of the Chartered Institute for Archaeologists².

Acknowledgements

This document was written by Andrew Young MCIfA. The project was commissioned and funded by Blyth and Blyth on behalf of Diageo. Recording work was undertaken by the writer. HAS gratefully acknowledges the assistance given by Diageo development manager, Stephen Corbett, in enabling the successful completion of the survey work.

Background mapping has been reproduced with the permission of the Ordnance Survey under Licence 100043217. Historic mapping is courtesy of the National Library of Scotland.

¹ A summary of relevant international, EU, UK and Scottish legislation and policies is available from the HAS office on request.

² Chartered Institute for Archaeology (CIfA) Standards and Guidelines for Archaeological Excavation.

Location

The study area incorporates the majority of the footprint of the former Clynelish Distillery and lies just to the north of the town of Brora, off Clynelish Road (Figures 1, 2 and 3).

The study area has an overall footprint of approximately 7500 square metres, centred at NGR NC 89717 05488. At the time of the survey the factory was in the process of cleaning and clearance works by owners Diageo.

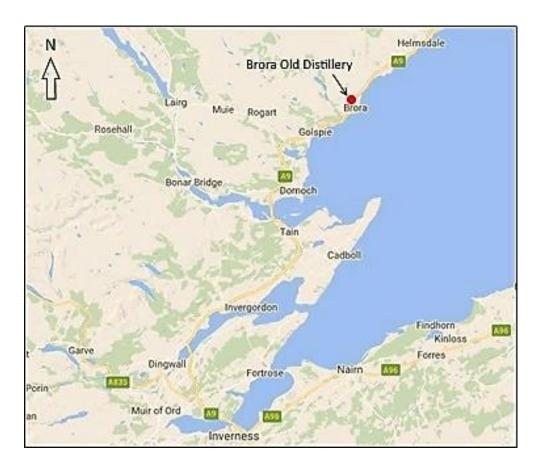


Figure 1 - General Site Location. Not to scale

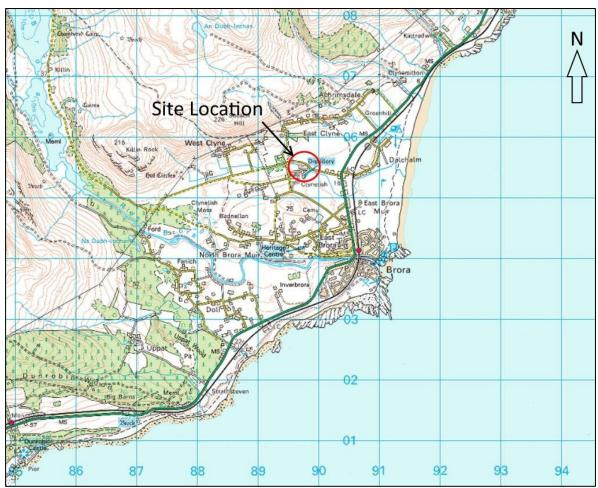


Figure 2 – Site Location. Grid scale in km

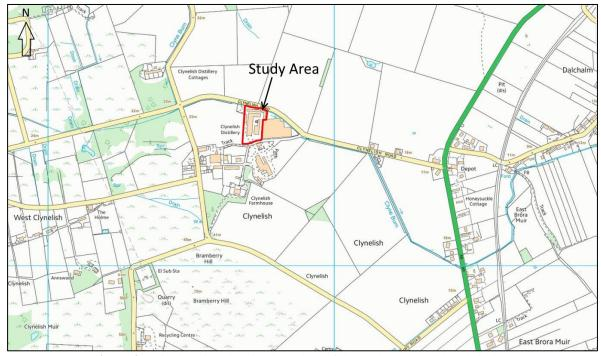


Figure 3 – Site location showing boundary of the study area. Grid scale in km

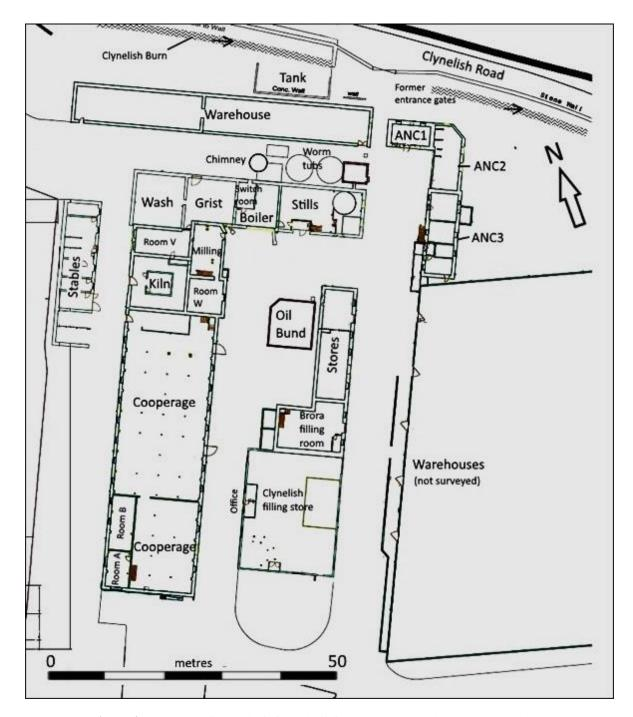


Figure 4 – The Clynelish Old Distillery buildings, structures and rooms. Scale shown

Introduction

A programme of archaeological photographic recording has been commissioned by Blyth and Blyth in advance of development works by owners Diageo at Brora Old Distillery, the former Clynelish Distillery works, Brora.

The project includes provision to undertake post-fieldwork tasks required for the preparation of this Data Structure Report (DSR).

Archaeological & Historical Background

Historic Environment Record

The Clynelish Old Distillery is a Grade B Listed Building (LB578). The descriptive entry for the Listed complex is as follows:

Description

Dated 1820 and 1896. Distillery complex of two builds, all rubble with tooled dressings. Centre L-plan, 2-storey range with kiln with pyramidal slated roof topped with pagoda cupola vent, in south arm, with mill room, boiler house and still house in long south facing elevation, with tall, later iron banded brick chimney abutting north elevation. Date stone with joint Stafford/Sutherland arms in east gable; bellcote with gilded weather cock at east gable apex. 3 parallel, mainly single storey, ranges, to south, with long elevations facing east/west; 2 ranges comprise bonded warehouses, 3rd includes various stores and former 2-storey,3-bay house, now converted to industrial use. To east, range of 7 parallel single storey bonded warehouses dated 1896, with long elevations facing north/south, each warehouse becoming progressively shorter in length towards the north, the roughly triangular site being restricted by the Clynelish burn to NE, each gable end becoming more recessed, and stepped along the edge of the burn. Ball finialled gables; West Highland slate roof.

Statement of Special Interest

Founded in 1819 by Sutherland Estate and "erected" for \$750. Enlarged in 1896 by Ainslie and Co. Modern distillery to south of original complex not included in listing.

Historic Maps

The 1st and 2nd Edition Ordnance Survey maps, extracts from which are reproduced below in Figures 5 and 6, show the two principal phases of the development of the Clynelish Distillery complex. In particular they illustrate the substantial phase of extension, rebuilding and reorganisation that took place in the 1890s.



Figure 5 - Extract from the 1st Edition OS 6" map of 1879. Sutherland XCVIII. Not to scale

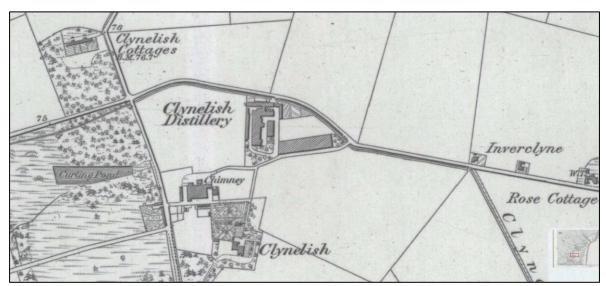


Figure 6 - Extract from the 2nd Edition OS 6" map of 1909. Sutherland XCVIII. Not to scale

Statistical Accounts

The Statistical Accounts for Scotland were not consulted for the present study.

Photographic Recording

Aims and Objectives

The principal aim of the photographic recording was to:

 Produce a comprehensive photographic record of the Clynelish Old Distillery works in their present condition and before major refurbishment and upgrading works.

Methodology

A comprehensive Level 1 photographic record was made of the Old Distillery buildings (Figure 4), both externally and internally. The block of storage warehouses currently in use were excluded, as were certain parts of the factory complex including some parts of uppermost floors, which were deemed unsafe by the Principal Contractor.

Exterior images were related to recorded *Camera Points* (see Appendix 1) whilst the interior of individual rooms or structures were recorded by room name or designation.

Images were taken in colour using a Pentax K50 16MP camera.

Buildings, Rooms and Structures

The following photographs are selected from the overall photographic archive as representative of the buildings, structures and features present on site.

The Cooperage Building (Figure 4)





Figure 7 - The east facing elevation of the Cooperage building. Facing SW (top) and N. Scales 2m





Figure 8 – The south gable end and W facing elevation of the Cooperage building. Facing N and NE. Scales 2m



Figure 9 – The Cooperage ground floor, Room C. Facing N. Scale 2m



Figure 10- The Cooperage main ground floor. Facing N. Scale 2m



Figure 11 – The interior first floor of the Cooperage building facing NE. Scale 2m



Figure 12 – Steps up to the 2nd floor turret (not accessible) of the Cooperage building. Facing W. Scale 2m

The Stable Block (Figure 4)



Figure 13 – The south and east facing elevations of the Stable Block. Scale 2m



Figure 14 – The west elevation and north facing gable wall of the Stable Block. Facing SE. Scale 2m



Figures 15 $\mathbf a$ and $\mathbf b$ – Horse stalls and sett floors in the Stable Block. Scales 2m



Figure 16 – Detail of stencilled wall decoration inside the horse-bay room. Scale 500mm graduations



Figure 17 - Detail of homemade wooden loft ladder in Stable Block and Tack Room. Scales 2m

The Kiln, Wash, Grist, Boiler, Milling & Stills Building (Figure 4)



 $\begin{tabular}{ll} \textbf{Figure 18} - \textbf{The east facing elevation of the Milling Room and Room W with the Kiln cupola behind.} \\ \textbf{Scale } 2m \end{tabular}$



Figure 19 – The south facing elevation of the Stills Room. Scale 2m





Figure 20 – (from top)The rear of the Stills, Wash, Grist and Boiler Building. Facing S and SE. Scales 2m



Figure 21 –Interior hoppers and roof structure of the Grist Room. Scales 2m



Figure 22 – Interior of the Wash Room. Facing W. Scale 2m



Figure 23 – The ground floor of the Stills Room. Scale 2m with 500mm graduations



Figure 24 – The mezzanine floor and roof structure of the Stills Room. Scale 2m




Figure 25 – The Boiler and Switch Rooms. Scale 2m

The Kiln and Milling Building (Figure 4)



Figure 26 – The Kiln Room including view of brick kiln-chamber. Scales 2m



Figure 27 – (from left) The interior of Rooms V and W. Scales 2m



Figure 28 – (from bottom) The ground, first and second floors of the Milling Building. Scale 2m

Brora Filling Room (Figure 4)



Figure 29 – The E facing elevation and interior of the Brora Filling Building. Scales 2m

The Worm Tubs and Chimney (Figure 4)



Figure 30 – The Worm Tub foundations and Chimney. Scales 2m

Oil Bund (Figure 4)



Figure 31 – The foundations of the Oil Bund (recently removed). Facing SE. Scales 2m

Buildings ANC1, ANC2 and ANC3 (Figure 4)



Figure 32 – (from top) SW facing elevation of ANC1, the interior of ANC2 and the west facing frontage of ANC2 and ANC3. Scales 2m



Figure 33 – The E facing frontage and interior of the Stores Building. Scales 2m



Figure 34 – W facing frontage of the Warehouses (interiors not recorded). Facing S. Scale 2m

The Clynelish Filling Store (Figure 4)





Figure 35 – The interior and E facing elevation of the Clynelish Filling Store. Scales 2m

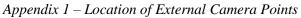
Discussion & Conclusions

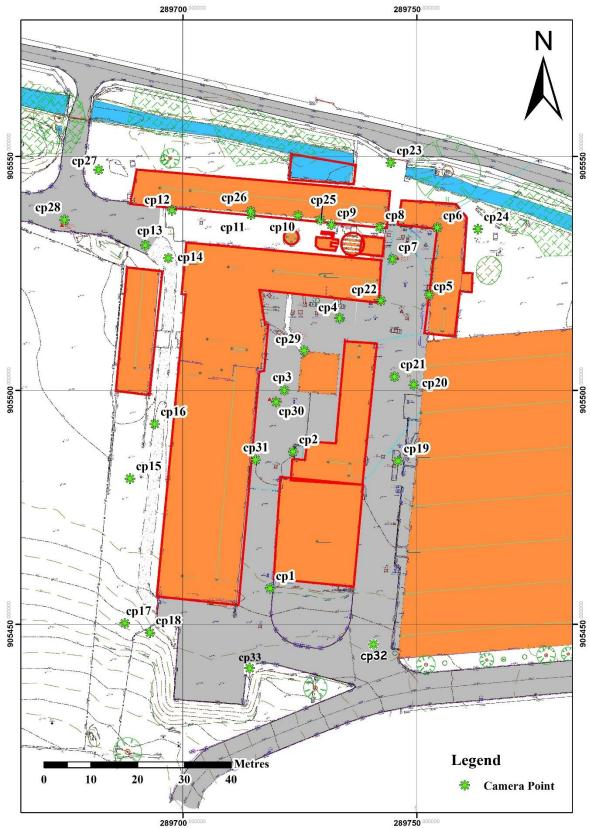
The buildings and structures of the former Clynelish Distillery works, also termed the Old Brora Distillery, have been recorded by means of a basic photographic survey in advance of proposed renovations and refurbishment works by the owners, Diageo.

Bibliography and References

Loch, J. 1820 *Improvements on the Estates of Lord Stafford*, pp.28, 29. Plate 18. HER Highland Council Historic Environment Record *passim* Hume, J. 1977 The Industrial Archaeology of Scotland, ii p.312.

Appendices





 $Appendix\ 2-Photographic\ Register$

Photo	СР	Description	Facing	Scale
3028	CP1	The E facing elevation of the Cooperage building	NW	2m
3029	CP1	The E facing elevation of the Cooperage building	NW	2m
3030	CP1	The E facing elevation of the Cooperage building	SW	2m
3031	CP2	The E facing elevation of the Cooperage building	NW	2m
3032	CP3	The S facing elevation of the Stills building	N	2m
3033	CP3	The S facing elevation of the Stills building	N	2m
3034	CP4	The E facing elevation of the Milling building	W	2m
3035	CP4	The E facing elevation of the Milling building	W	2m
3036	CP4	The S facing elevation of the Stills building	N	2m
3037	CP5	The E facing gable of the Stills building	W	2m
3038	CP5	The E facing gable of the Stills building	W	2m
3039	CP5	The S facing elevation of ANC1 building	N	2m
3040	CP5	The S facing elevation of ANC1 building	N	2m
3041	CP6	The E facing elevation of Stills building	SW	2m
3042	CP6	The E facing elevation of Stills building	SW	2m
3043	interior	Boiler Room	N	2m
3044	interior	Boiler Room	NW	2m
3045	interior	Boiler Room	NE	2m
3046	interior	Boiler Room	NE	2m
3047	interior	Boiler Room	up	2m
3048	interior	Switch Room	N	2m
3049	interior	Grist Room	SW	2m
3050	interior	Grist Room	SW	2m
3051	interior	Grist Room	W	2m
3052	interior	Grist Room	W	2m
3053	interior	Grist Room	SW	2m
3054	interior	Wash Room	SW	2m
3055	interior	Wash Room	SW	2m
3056	interior	Wash Room	SW	2m
3057	interior	Wash Room	W	2m
3058	interior	Wash Room	up	2m
3059	interior	Wash Room	NE	2m
3060	interior	Wash Room	NE	2m
3061	interior	Wash Room	NE	2m
3062	interior	Stills Room ground floor	Е	2m
3063	interior	Stills Room ground floor	N	2m
3064	interior	Stills Room ground floor	NW	2m
3065	interior	Stills Room ground floor	N	2m
3066	interior	Stills Room ground floor	N	2m
3067	interior	Stills Room mezzanine level	NW	2m
3068	interior	Stills Room mezzanine level	NW	2m

Photo	СР	Description	Facing	Scale
3069	interior	Stills Room mezzanine level	N	2m
3070	interior	Stills Room mezzanine level	Е	2m
3071	interior	Stills Room mezzanine level	NE	2m
3072	interior	Stills Room mezzanine level	Е	2m
3073	interior	Stills Room mezzanine level		2m
3074	interior	Stills Room mezzanine level	N	2m
3075	interior	Stills Room mezzanine level	NE	2m
3076	interior	Stills Room mezzanine level	N	2m
3077	interior	Stills Room mezzanine level	NE	2m
3078	CP7	S facing elevation of ANC1	N	2m
3079	CP7	S facing elevation of ANC2	N	2m
3080	CP7	W facing elevation of ANC3 and warehouses	SE	2m
3081		general view of the Clynelish works	N	
3082		general view of the Clynelish works	N	
3083	CP8	The foundations of the Worm Tubs	SW	2m
3084	CP8	The foundations of the Worm Tubs	SW	2m
3085	CP9	The foundations of the Worm Tubs	SE	2m
3086	CP9	The foundations of the Worm Tubs	S	2m
3087		The foundations of the Worm Tubs	SE	2m
3088		The foundations of the Worm Tubs	SE	2m
3089		The foundations of the Worm Tubs	SE	2m
3090	CP9	The foundations of the Worm Tubs	SE	2m
3091	CP9	The foundations of the Worm Tubs	SE	2m
3092	CP11	Rear of Boiler and grist showing chimney base	SE	2m
3093	CP11	Rear of Boiler and grist showing chimney base	SE	2m
3094	CP11	Rear of Boiler and grist showing chimney base	SE	2m
3095	CP12	Rear of Wash and Grist rooms	SE	2m
3096	CP12	Rear of Wash and Grist rooms	SE	2m
3097	CP12	Rear of Wash and Grist rooms roof	SE	2m
3098	CP13	W facing gable wall of Wash Room	SE	2m
3099	CP13	W facing elevation of Room V, Kiln and Cooperage	SE	2m
3100	CP14	W facing elevation of Room V, Kiln and Cooperage	SSE	2m
3101	CP14	W facing elevation of Room V, Kiln and Cooperage	SSE	2m
3102	CP15	W facing elevation of Kiln, Cooperage and Stables	N	2m
3103	CP15	W facing elevation of Kiln, Cooperage and Stables	N	2m
3104	CP16	S facing gable elevation of Stables	NNW	2m
3105	CP16	S facing gable elevation of Stables	NNW	2m
3106	CP17	The W facing elevation and S gable of Cooperage	N	2m
3107	CP17	The W facing elevation and S gable of Cooperage	N	2m
3108	CP18	The S facing end wall of Cooperage	N	2m
3109	CP18	The S facing end wall of Cooperage	N	2m
3110	CP19	E facing frontage of Brora Filling Room	W	2m
3111	CP19	E facing frontage of Clynelish Silling Store	SW	2m

Photo	СР	Description	Facing	Scale
3112	CP20	E facing frontage of Stores building	W	2m
3113	CP20	E facing frontage of Stores building	W	2m
3114	CP20	E facing frontage of Stores building	W	2m
3115	CP21	W facing elevation of Warehouse	SE	2m
3116	CP22	N facing end of Stores building	S	2m
3117	CP22	W facing frontage of Warehouse	S	2m
3118	CP23	Rear of Warehouse range	SW	2m
3119	CP23	Rear of Warehouse range	SW	2m
3120	CP23	Rear of ANC1	SE	2m
3121	CP23	Rear of ANC1	SE	2m
3122	CP23	The Clynelish Burn	W	2m
3123	CP23	The Clynelish Burn	Е	2m
3124	CP23	Rear of Warehouse range showing concrete Tank	SW	2m
3125	CP24	Rear of ANC2	SW	2m
3126	N/A	Rear of ANC3	SW	2m
3127	CP23	Old distillery entrance gates with crest	N	2m
3128	Cp25	S facing wall of Warehouse range	N	2m
3129	CP25	S facing wall of Warehouse range	N	2m
3130	CP26	S facing wall of Warehouse range	N	2m
3131	CP26	S facing wall of Warehouse range	N	2m
3132	CP27	W facing gable wall of Warehouse range	E	2m
3133	CP28	Rear of Stable block	SE	2m
3134	CP28	Rear of Stable block	SE	2m
3135	CP13	N facing gable wall of Stable block	S	2m
3136	CP4	E facing elevation of Milling building	W	2m
3137	CP4	E facing elevation of Milling building	W	2m
3138	CP29	Milling, Boiler and Stills roofline	NW	2m
3139	CP29	Milling, Boiler and Stills roofline	N	2m
3140	CP29	Milling, Boiler and Stills roofline	NE	2m
3141	CP29	Base of Oil bund	SE	2m
3142	CP29	Base of Oil bund	SE	2m
3143	CP30	Rear of Stores building	E	2m
3144	CP30	Rear of Brora Filling Room	E	2m
3145	CP31	Rear of Clynelish Filling Store	SE	2m
3146	CP31	Rear of Clynelish Filling Store	SE	2m
3147	interior	Interior of Cooperage room C	N	2m
3148	interior	Interior of Cooperage room C	N	2m
3149	interior	Interior of Cooperage room C	S	2m
3150	interior	Interior of Cooperage room C	S	2m
3151	interior	Cooperage Room A	S	2m
3152	interior	Cooperage Room A	N	2m
3153	interior	Cooperage Room B	N	2m
3154	interior	Cooperage Room B	S	2m

Photo	СР	Description	Facing	Scale
3155	interior	Cooperage ground floor	N	2m
3156	interior	Cooperage ground floor	NE	2m
3157	interior	Cooperage ground floor	SW	2m
3158	interior	Cooperage ground floor	SW	2m
3159	interior	Cooperage ground floor	NE	2m
3160	interior	Cooperage first floor	S	2m
3161	interior	Cooperage first floor	S	2m
3162	interior	Cooperage first floor	S	2m
3163	interior	Cooperage first floor	S	2m
3164	interior	Cooperage first floor	N	2m
3165	interior	Cooperage first floor	N	2m
3166	interior	Cooperage first floor	NW	2m
3167	interior	Kiln Room (poor quality)		2m
3168	interior	Kiln Room (poor quality see retakes below)		2m
3169	interior	Kiln Room (poor quality see retakes below)		2m
3170	interior	Kiln Room (poor quality see retakes below)		2m
3171	interior	Kiln Room (poor quality see retakes below)		2m
3172	interior	Kiln Room (poor quality see retakes below)		2m
3173	interior	Kiln Room (poor quality see retakes below)		2m
3174	interior	Kiln Room (poor quality see retakes below)		2m
3175	interior	Kiln Room (poor quality see retakes below)		2m
3176	interior	Kiln Room (poor quality see retakes below)		2m
3177	interior	Kiln Room (poor quality see retakes below)		2m
3178	interior	Kiln Room (poor quality see retakes below)		2m
3179	interior	Kiln Room (poor quality see retakes below)		2m
3180	interior	Kiln Room (poor quality see retakes below)		2m
3181	interior	Kiln Room (poor quality see retakes below)		2m
3182	interior	Kiln Room (poor quality see retakes below)		2m
3183	interior	Stables store A	W	2m
3184	interior	Stables store A	W	2m
3185	interior	Stables store B	W	2m
3186	interior	Stables store C	W	2m
3187	interior	Stables store C	W	2m
3188	interior	Stables interior showing horse bays and tack room	SE	2m
3189	interior	Stables interior showing horse bays and tack room	SE	2m
3190	interior	Stables interior showing horse bays and tack room	N	2m
3191	interior	Stables interior showing horse bays and tack room	N	2m
3192	interior	Stables interior showing horse bays and tack room	NE	2m
3193	interior	Stables interior showing horse bays and tack room	NE	2m
3194	interior	Stables interior showing horse bays and tack room	SW	2m
3195	interior	Stables interior showing horse bays and tack room	SW	2m
3196	interior	Stables interior showing horse bays and tack room	SW	2m
3197	interior	Stables interior showing horse bays and tack room	SW	2m

Photo	СР	Description	Facing	Scale
3198	interior	Stables interior showing horse bays and tack room	W	2m
3199	interior	Stables interior showing horse bays and tack room	NW	2m
3200	interior	Stables interior showing horse bays and tack room	W	2m
3201	interior	Stables interior showing horse bays and tack room	W	2m
3202	interior	Stables interior showing horse bays and tack room	W	2m
3203	interior	Stables interior showing horse bays and tack room	W	2m
3204	interior	Stables interior showing horse bays and tack room	NW	2m
3205	interior	Stables interior showing horse bays and tack room	W	2m
3206	interior	Stables interior showing horse bays and tack room	W	2m
3207	interior	Stables interior showing horse bays and tack room	W	2m
3208	interior	Stables interior showing horse bays and tack room	SW	2m
3209	interior	Stables interior showing horse bays and tack room	S	2m
3210	interior	Stables interior showing horse bays and tack room	W	2m
3211	interior	Stables interior showing horse bays and tack room	W	2m
3212	interior	Stables interior showing horse bays and tack room	W	2m
3213	interior	Warehouse range	W	2m
3214	interior	blank		
3215	interior	blank		
3216	interior	Warehouse range (poorly light)	W	2m
3217	interior	Warehouse range (poorly light)	W	2m
3218	interior	Warehouse range (poorly light)	W	2m
3219	interior	Warehouse range (poorly light)	W	2m
3220	interior	Warehouse range (poorly light)	W	2m
3221	interior	Interior of ANC2	N	2m
3222	interior	Interior of ANC2	NW	2m
3223	interior	Interior of ANC2	SE	2m
3224	interior	Interior of ANC2	S	2m
3225	interior	Interior of Stores building	N	2m
3226	interior	Interior of Stores building	N	2m
3227	interior	Interior of Stores building	S	2m
3228	interior	Interior of Stores building	S	2m
3229	interior	Interior of Clynelish Filling Store	NE	2m
3230	interior	Interior of Clynelish Filling Store	SE	2m
3231	interior	Interior of Clynelish Filling Store	S	2m
3232	interior	Interior of Clynelish Filling Store	S	2m
3233	interior	Interior of Clynelish Filling Store	N	2m
3234	interior	Room W	SW	2m
3235	interior	Room W	SW	2m
3236	interior	Room W	NE	2m
3237	interior	Room W	NE	2m
3238	interior	Room W	E	2m
3239	interior	Room W	up	2m
3240	interior	Room W	N	2m

Photo	СР	Description	Facing	Scale
3241	interior	Milling Room ground floor	N	2m
3242	interior	Milling Room ground floor	N	2m
3243	interior	Milling Room ground floor	SW	2m
3244	interior	Milling Room ground floor	W	2m
3245	interior	Milling Room ground floor	SW	2m
3246	interior	Room V	W	2m
3247	interior	Room V	W	2m
3248	interior	Room V	E	2m
3249	interior	Room V	Е	2m
3250	interior	Milling Room first floor	N	2m
3251	interior	Milling Room first floor	N	2m
3252	interior	Milling Room first floor	S	2m
3253	interior	Milling Room first floor	SW	2m
3254	interior	Milling Room second floor	N	2m
3255	interior	Milling Room second floor	N	2m
3256	interior	Milling Room second floor	detail	2m
3257	interior	Milling Room second floor	SW	2m
3258	interior	Milling Room second floor	SW	2m
3259	interior	Milling steps to third floor (not accessible)	up	2m
3260	interior	Milling steps to third floor (not accessible)	up	2m
3261	interior	Brora Filling Room interior		2m
3262	interior	Brora Filling Room interior		2m
3263	interior	Brora Filling Room interior		2m
3264	interior	Brora Filling Room interior		2m
3265	interior	Brora Filling Room interior		2m
3266	interior	Brora Filling Room interior		2m
3267	interior	Brora Filling Room interior		2m
3268	interior	Brora Filling Room interior		2m
3269	interior	Brora Filling Room interior		2m
3270	interior	Brora Filling Room interior		2m
3271	interior	Brora Filling Room interior		2m
3272	interior	Brora Filling Room interior		2m
3273	interior	Brora Filling Room interior		2m
3274	interior	Brora Filling Room interior		2m
3275	interior	Brora Filling Room interior		2m
3276	interior	Brora Filling Room interior		2m
3277	interior	Brora Filling Room office		2m
3278	interior	Brora Filling Room office		2m
3279	interior	Brora Filling Room office		2m
3280	interior	Table of trade prices		
3281	interior	Brora Filling Room office		
3282		Clynelish casket		
3283		Clynelish casket		

Photo	СР	Description	Facing	Scale
3284		Clynelish bottle		
3285	CP32	E facing elevation of Clynelish Filling Store	NE	2m
3286	CP32	E facing elevation of Clynelish Filling Store	NE	2m
3287	CP32	E facing elevation of Clynelish Filling Store	NE	2m
3288	CP33	S facing elevation of the Cooperage building	N	2m
3289	CP33	Cooperage building and Clynelish Filling Store	N	2m
3290	CP33	The S facing elevation of the Clynelish Filling Store	N	
3291	CP33	The S facing elevation of the Clynelish Filling Store	NE	
3292		void		2m
3293	interior	Cooperage Room C (duplicate images)		2m
3294	interior	Cooperage Room C (duplicate images)		2m
3295	interior	Cooperage Room C (duplicate images)		2m
3296	interior	Cooperage Room C (duplicate images)		2m
3297	interior	Cooperage Room C (duplicate images)		2m
3298	interior	Cooperage Room C (duplicate images)		2m
3299	interior	Cooperage Room C (duplicate images)		2m
3300	interior	Cooperage ground floor (duplicate images)		2m
3301	interior	Cooperage ground floor (duplicate images)		2m
3302	interior	Cooperage ground floor (duplicate images)		2m
3303	interior	Cooperage ground floor (duplicate images)		2m
3304	interior	Cooperage ground floor (duplicate images)		2m
3305	interior	Cooperage ground floor (duplicate images)		2m
3306	interior	Cooperage ground floor (duplicate images)		2m
3307	interior	Cooperage first floor (duplicate images)		2m
3308	interior	Cooperage first floor (duplicate images)		2m
3309	interior	Cooperage first floor (duplicate images)		2m
3310	interior	Cooperage first floor (duplicate images)		2m
3311	interior	Cooperage first floor (duplicate images)		2m
3312	interior	Cooperage first floor (duplicate images)		2m
3313	interior	Cooperage first floor (duplicate images)		2m
3314	interior	Cooperage first floor (duplicate images)		2m
3315	interior	Cooperage first floor (duplicate images)		2m
3316	interior	Cooperage first floor (duplicate images)		2m
3317	interior	Cooperage ground floor main entrance (duplicate)		2m
3318	interior	Kiln Room interior (duplicate images)		2m
3319	interior	Kiln Room interior (duplicate images)		2m
3320	interior	Kiln Room interior (duplicate images)		2m
3321	interior	Kiln Room interior (duplicate images)		2m
3322	interior	Kiln Room interior (duplicate images)		2m
3323	interior	Kiln Room interior (duplicate images)		2m
3324	interior	Kiln Room interior (duplicate images)		2m
3325	interior	Kiln Room interior (duplicate images)		2m
3326	interior	Kiln Room interior (duplicate images)		2m

Photo	СР	Description	Facing	Scale
3327	interior	Kiln Room interior (duplicate images)		2m
3328	interior	Kiln chamber front entrance to interior wall space		2m
3329	interior	Kiln chamber front entrance to interior wall space		2m
3330	interior	Kiln Room interior (duplicate images)		2m
3331	interior	Kiln Room interior (duplicate images)		2m
3332	interior	Kiln Room interior (duplicate images)		2m
3333	interior	Kiln Room interior (duplicate images)		2m
3334	interior	Kiln Room interior (duplicate images)		2m
3335	interior	Kiln Room interior (duplicate images)		2m
3336	interior	Kiln Room interior (duplicate images)		2m
3337	interior	Kiln Room interior (duplicate images)		2m
3338	interior	Kiln chamber opening iron shutter (N side)		500mm
3339	interior	Kiln chamber opening iron shutter (N side)		500mm
3340	interior	Kiln chamber opening iron shutter (N side)		500mm
3341	interior	Kiln chamber side opening (S side)		500mm
3342	interior	Kiln chamber side opening (S side)		500mm
3343	interior	Kiln chamber side opening (S side)		500mm
3344	interior	Kiln chamber side openings		
3345	interior	Kiln chamber side openings		2m
3346	interior	Kiln chamber side openings		2m
3347	interior	Kiln chamber side openings		2m
3348	interior	Kiln chamber side openings		2m
3349	interior	Kiln chamber side openings		2m
3350	interior	Kiln chamber interior (no scale)		
3351	interior	Kiln chamber interior (no scale)		
3352	interior	Kiln chamber interior (no scale)		
3353	interior	Kiln Room entrance door and interior		2m
3354	interior	Kiln Room entrance door and interior		2m
3355	interior	Kiln Room entrance door and interior		2m
3356	interior	Stills Room ground floor (duplicate images)		2m
3357	interior	Stills Room ground floor (duplicate images)		2m
3358	interior	Stills Room ground floor (duplicate images)		2m
3359	interior	Stills Room ground floor (duplicate images)		2m
3360	interior	Stills Room mezzanine floor (duplicate images)		2m
3361	interior	Stills Room mezzanine floor (duplicate images)		2m
3362	interior	Stills Room mezzanine floor (duplicate images)		2m
3363	interior	Stills Room mezzanine floor (duplicate images)		2m
3364	interior	Stills Room mezzanine floor (duplicate images)		2m
3365	interior	Stills Room mezzanine floor (duplicate images)		2m
3366	interior	Stills Room mezzanine floor (duplicate images)		2m
3367	interior	Stills Room mezzanine floor (duplicate images)		2m
3368	interior	Stills Room mezzanine floor (duplicate images)		2m
3369	interior	Stills Room mezzanine floor (duplicate images)		2m

Photo	СР	Description	Facing	Scale
3370	interior	Stills Room first landing floor (duplicate images)		2m
3371	interior	Stills Room first landing floor (duplicate images)		2m
3372	interior	Stills Room first landing floor (duplicate images)		2m
3373	interior	Stills Room first landing floor (duplicate images)		2m
3374	interior	Stills Room first landing floor (duplicate images)		2m
3375	interior	Vat ironwork '(s)LOW WINES & FEINTS RECEIVER'		
3376	interior	underside of wines and feints receiver vat		
3377	interior	Stills Room wooden and iron vats		
3378	interior	Stills Room wooden and iron vats		2m
3379	interior	Stills Room wooden and iron vats		2m
3380	interior	Stills Room wooden and iron vats		2m
3381	interior	Stills Room wooden and iron vats		
3382	interior	Copper still brick base		2m
3383	interior	Copper still brick base		2m
3384	interior	Copper still brick base		2m
3385	interior	Room V interior (duplicate images)		2m
3386	interior	Room V interior (duplicate images)		2m
3387	interior	Room V interior (duplicate images)		2m
3388	interior	Room V interior (duplicate images)		2m
3389	interior	Room V interior (duplicate images)		2m
3390	interior	Room V interior (duplicate images)		2m
3391	interior	Room V interior (duplicate images)		2m
3392	interior	Milling Room ground floor (duplicate images)		2m
3393	interior	Milling Room ground floor (duplicate images)		2m
3394	interior	Milling Room first floor (duplicate images)		2m
3395	interior	Milling Room second floor and stairs up(duplicate)		2m
3396	interior	Milling Room second floor and stairs up(duplicate)		2m
3397	interior	Milling Room second floor and stairs up(duplicate)		2m
3398	interior	Milling Room second floor and stairs up(duplicate)		2m
3399	interior	Milling Room second floor and stairs up(duplicate)		2m
3400	interior	Milling Room first to second floor stairs		2m
3401	interior	Milling Room first to second floor stairs		2m
3402	interior	Milling Room corridor to Room V		2m
3403	interior	Milling Room corridor to Room V		2m
3404	interior	Milling Room ground floor switch board		2m
3405	interior	Milling Room ground floor switch board		2m
3406	interior	Milling Room ground floor switch board		2m
3407	interior	Milling Room ground floor switch board		2m